TRAFFIC SURVEY FIGURES FOR WOULDHAM HIGH STREET

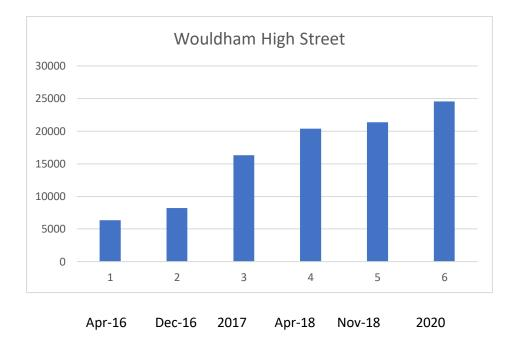
(The December 2016 figures were taken on the Wouldham Road as opposed to the High Street and given to us by AMEY). PETERS BRIDGE OPENED OCTOBER 2016 HALL ROAD OPENED JANUARY 2017 NEW ALL SAINTS SCHOOL OPENED FEBRUARY 2018

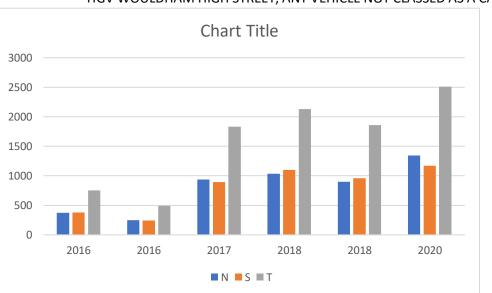
Daily total numbers north and south bound on a Wednesday



Apr-16 Dec-16 2017 Apr-18 Nov-18 Jul-05

Weekly total north and south bound





HGV WOULDHAM HIGH STREET, ANY VEHICLE NOT CLASSED AS A CAR

SPEEDS FOR THE HIGH STREET VEHICLES DRIVING OVER 30MPH 31-37MPH 37-43MPH NORTH 88 19

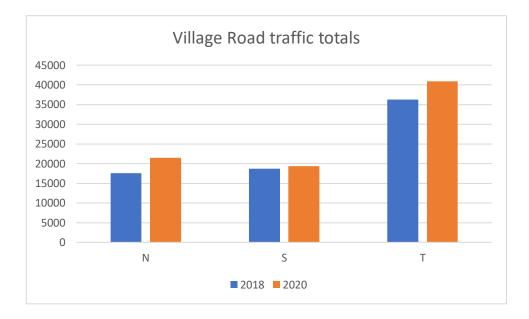
11

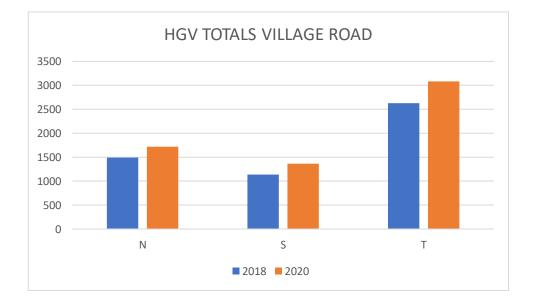
NO-ONE RECORDED DRIVING FASTER THAN 43MPH

VILLAGE ROAD WOULDHAM

139

SOUTH





VILLAGE ROAD SPEEDS

TOTAL 30MPH-50MPH				
	2018	AVERAGE	2020	AVERAGE
Ν	121	21.6	119	20.8
S	139	21.6	130	21.4

FASTEST SPEED RECORDED IN ONE WEEK

2018 3X 68-75MPH 2020 2 X 50-56MPH